UK Justice Policy Review FOCUS Issue 5

THE HADLEY TRUST

Trends in criminal justice spending, staffing and populations 2008-2009 to 2017-2018

By Matt Ford

Centre for Crime and Justice Studies 2 Langley Lane London SW8 1GB info@crimeandjustice.org.uk www.crimeandjustice.org.uk

©Centre for Crime and Justice Studies Date: June 2019 ISBN: 978-1-906003-74-6

UK Justice Policy Review Focus is a series that sits alongside the annual UK Justice Policy Review reports. It offers in-depth analysis of criminal justice policy and data developments.

The views expressed in this document are those of the authors and not necessarily those of the Centre for Crime and Justice Studies or The Hadley Trust.

The Centre for Crime and Justice Studies is an independent educational charity that advances public understanding of crime, criminal justice and social harm. Through partnership and coalition-building, advocacy and research, we work to inspire social justice solutions to the problems society faces, so that many responses that criminalise and punish are no longer required.

Registered charity No. 251588

A company limited by guarantee Registered in England No. 496821

Introduction

This UK Justice Policy Review Focus looks at trends in key data about the criminal justice systems in each jurisdiction of the UK. It covers the main criminal justice institutions of the police, courts, probation and prison. The aim is to provide reliable, accessible data on trends in areas such as criminal justice spending, staffing, and the populations subject to criminal justice sanctions. It will be useful to policy makers, practitioners, researchers and anyone else with an interest in the criminal justice system in the UK.

How to understand the data

The data we provide in this briefing gives a rough sense of the overall 'size' of the criminal justice system, in terms of funding, workforce and people processed by criminal justice institutions. Trends in these areas will be affected by a variety of complex interrelated factors, both within the criminal justice system and without. For instance, the number of people prosecuted in the courts will in part depend on the number of police officers available to arrest people in the first place, which in turn will depend on police budgets. On the other hand, the number of people arrested will depend on demographic and other social factors such as the size of the specific populations targeted by the police.

Where possible we present data covering the tenyear period from 2008-2009 to 2017-2018 to get a meaningful understanding of current trends. The financial year 2017-2018 is the most recent year for which comparable data for each jurisdiction is available. All data is taken from official government sources. Data tables and a full list of references are available from our website: www. crimeandjustice.org.uk

Spending

This section focuses on criminal justice spending. Figures 1, 2 and 3 show real terms spending on police services, law courts and prisons in England and Wales, Scotland, and Northern Ireland between the financial years 2012-2013 and 2016-2017. Figures 4, 5 and 6 show how much of total criminal justice expenditure each component made up. They are compiled from data produced by the Treasury for international comparison and attempt to be inclusive of spending by all government departments. They therefore include local as well as central sources of expenditure.



Figure 1. Criminal justice spending in England and Wales

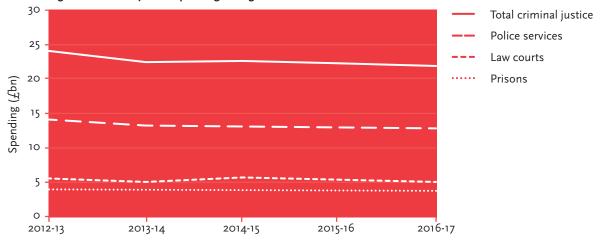
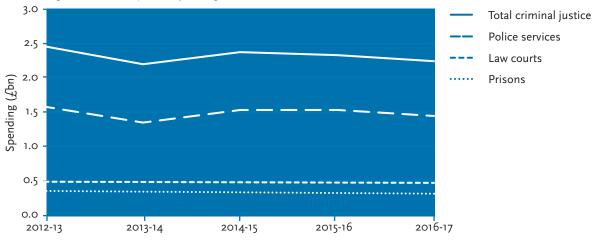
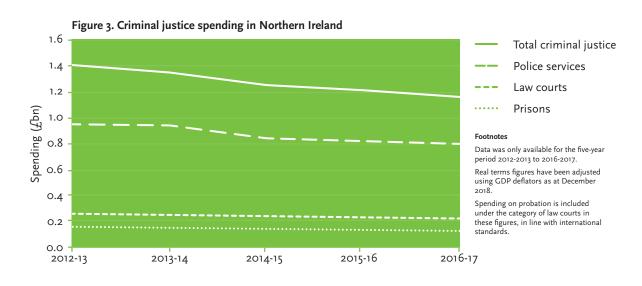
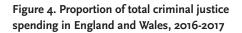


Figure 2. Criminal justice spending in Scotland







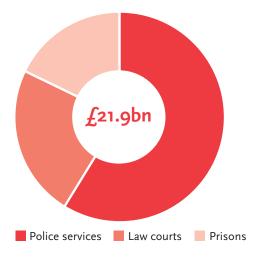


Figure 5. Proportion of total criminal justice spending in Scotland, 2016-2017

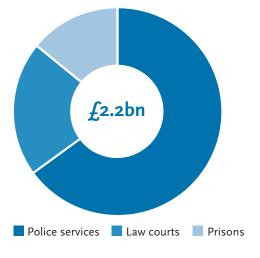
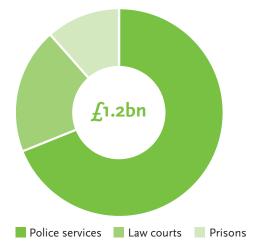


Figure 6. Proportion of total criminal justice spending in Northern Ireland, 2016-2017



All jurisdictions have faced real terms decreases in criminal justice expenditure over the fiveyear period. Northern Ireland faced the biggest squeeze, with overall spending down by almost a fifth in the five years to 2016-2017. England and Wales and Scotland both saw a fall of around ten per cent in overall criminal justice spending over the period.

In England and Wales, the biggest reductions in spending were in police services and law courts, with cuts of about ten per cent to each between 2012-2013 and 2016-2017. Spending on prisons fell by seven per cent in this jurisdiction over the fiveyear period, although the two years to 2016-2017 actually saw a ten per cent rise in this area after a 15 per cent fall between 2012-2013 and 2014-2015.

Prison was the area of criminal justice in Scotland which faced the biggest cut to expenditure between 2012-2013 and 2016-2017, falling by 16 per cent. Police services in Scotland saw cuts of nine per cent over the five-year period. Law courts in Scotland faced the lowest cuts to spending, with falls of seven per cent between 2012-2013 and 2016-2017.

In Northern Ireland, like in Scotland, it was prisons which faced the greatest contraction in expenditure over the five-year period, with spending down almost a quarter. Police services and law courts in this jurisdiction both fell by around 17 per cent between 2012-2013 and 2016-2017.

In all three jurisdictions spending on police services is by far the largest component of criminal justice spending, making up roughly two thirds of justice expenditure in each (60 per cent in England and Wales, 65 per cent in Scotland, and 69 per cent in Northern Ireland).

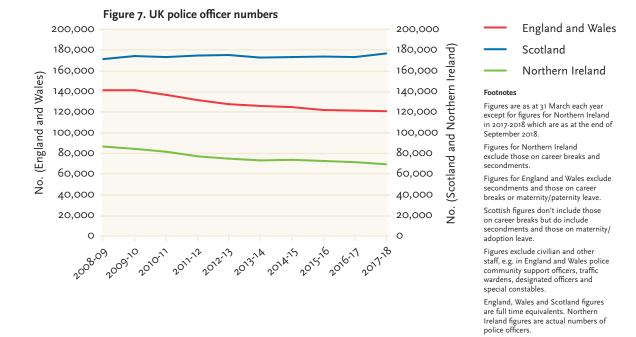


Staffing

In this section, we examine the numbers of police, prison and probation staff over time, as they reflect changes in criminal justice policy overall as well as in the size and shape of the specific institutions.

Both England and Wales, and Northern Ireland

have seen significant reductions in police officer numbers since 2008-2009 (Figure 7). During 2017-2018 there were a fifth fewer police officers in Northern Ireland than there had been ten years previously. Similarly, police forces in England and Wales employed a sixth fewer officers in 2017-2018 than they had done in 2008-2009. Police officer numbers in Scotland, on the other hand, grew by four per cent during this time.



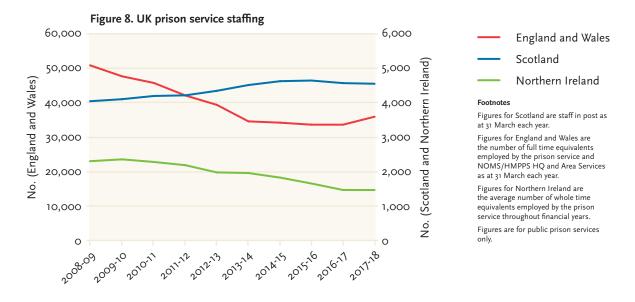
Prison staffing cuts in England, Wales and Northern Ireland since 2008-2009 (Figure 8) have been more drastic than cuts in police officer levels in these two jurisdictions.

Just shy of a third of the prison workforce in England and Wales was shed between 2008-2009 and 2017-2018. The decrease occurred in the first half of the decade and prison service staffing levels were then steady in the period between 2013-2014 and 2016-2017. The year to 2017-2018 saw a seven per cent increase in prison staffing. In recent years the Ministry of Justice has sought to stabilise staffing levels in prisons amid widespread criticism that staffing and budget cuts have led to increases in suicides, self-harm and violence in prisons.

The prison service workforce in Northern Ireland contracted by a third between 2008-2009 and 2017-2018.

Again, bucking the trend seen in the other two jurisdictions, Scotland saw a 14 per cent increase in prison service staff. After rising at a consistent rate from 2008-2009 to 2014-2015, Scottish Prison Service staffing has remained at consistent levels.

CENTRE FOR CRIME AND JUSTICE STUDIES

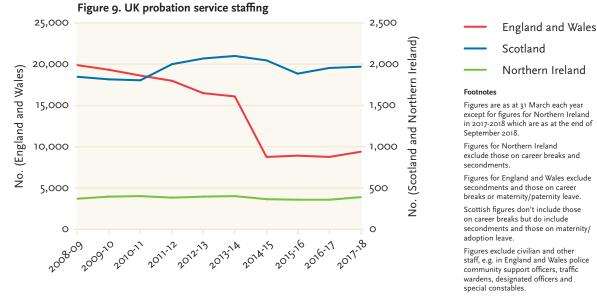


Trends in probation service staffing levels between 2008-2009 and 2017-2018 (Figure 9) have been inconsistent. Scotland's workforce swelled by 14 per cent to a peak of 2,100 between 2008-2009 and 2013-2014. Staffing levels then fell in the years to 2015-2016 before beginning to rise again afterwards, leading to an overall increase of seven per cent over the decade.

The trajectory of staffing levels in the public sector probation service in England and Wales has been mainly shaped by the transfer of a significant proportion of probation services to the private sector in 2014-2015. The number of probation staff employed in the public sector fell 46 per cent as a result. Central government is not responsible for the management of the new private Community Rehabilitation Companies, and so data on the staff employed by them is not routinely published. Nevertheless, staffing levels in the unified public sector probation service which existed before the privatisation had already fallen by a fifth between 2008-2009 and 2013-2014. Staff numbers in what remains of the publicly-owned probation service have stayed roughly the same in the years following the split.

Some fluctuation in the numbers of staff employed by the Probation Board for Northern Ireland between 2008-2009 and 2017-2018 can be seen, but overall numbers remained relatively constant. Overall there was a six per cent rise in probation staff in Northern Ireland over the decade.



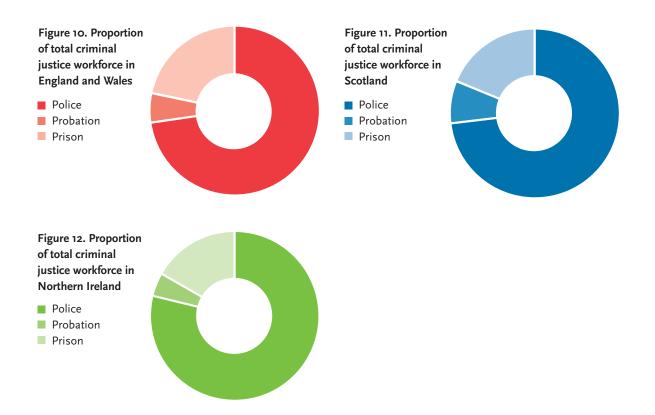


community support officers, traffic wardens, designated officers and special constables. England, Wales and Scotland figures are full time equivalents. Northern Ireland figures are actual numbers of

police officers.

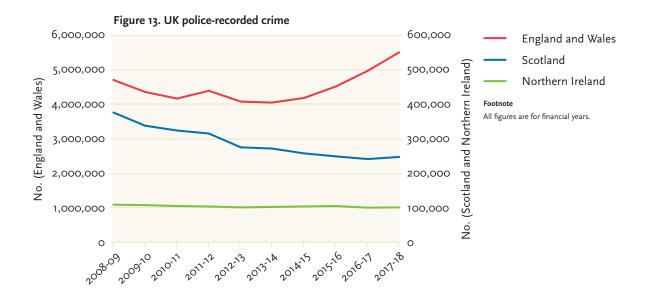
As with spending, we can see that the police make up the overwhelming majority of the criminal

justice workforce; around three quarters of the total in each jurisdiction (Figures 10-12).



Criminal justice process

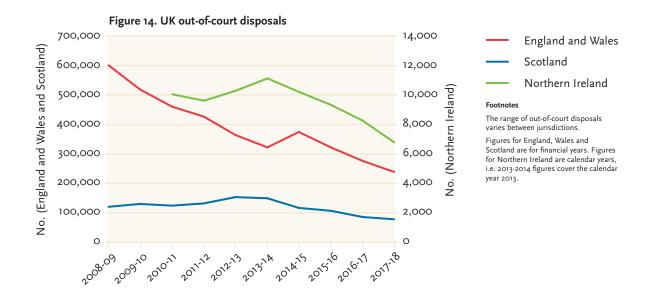
The first figure in this section shows police recorded crime: alleged law-breaking brought to the attention of the police and recorded as a crime incident. As a measure of 'crime' its limitations have been well rehearsed. It reflects changes in police recording practices and their targeting of particular law-breaking activity, and fails to capture incidents not reported to the police. It does however provide the material on which the criminal justice system works, and offers an insight into a large proportion of incidents that come to the attention of such a system. Figure 13 shows crimes recorded by the police between 2008-2009 and 2017-2018. Falls in recorded crime of 35 and ten per cent occurred in Scotland and Northern Ireland respectively over the decade. Recorded crime in England and Wales fell by 14 per cent between 2008-2009 and 2013-2014, but has since risen by over a third, leading to an overall rise of 17 per cent over the ten years to 2017-2018.



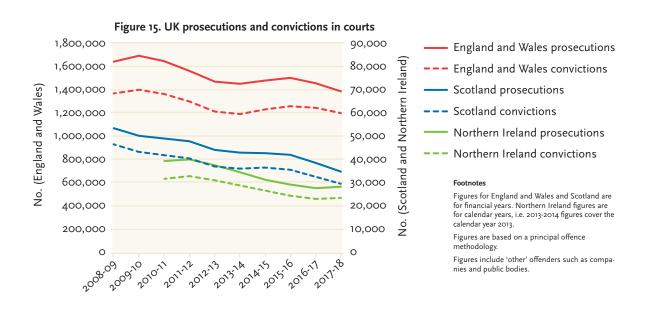
Figures 14 and 15 show out-of-court disposals and prosecutions and convictions, giving a sense of the overall number of cases processed by the criminal justice system.

Use of out-of-court disposals has fallen significantly in each jurisdiction. In England and Wales nearly two thirds fewer out-of-court disposals were issued in 2017-2018 than in 2008-2009. In Scotland, use rose by over a quarter to 2013-2014, before falling by half, bringing overall decreases to over a third across the decade. Comparable data for Northern Ireland only exists from 2010-2011 and since then, the use of out-ofcourt disposals has fallen by a third.



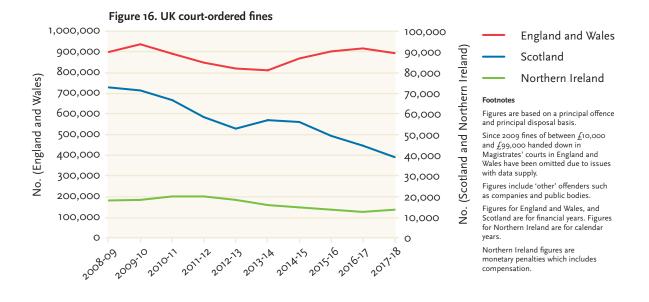


Prosecutions and convictions in the courts (Figure 15) declined in every jurisdiction between 2008-2009 and 2017-2018. The biggest decrease occurred in Scotland, where there were over a third fewer prosecutions and convictions in 2017-2018 than in 2008-2009. In Northern Ireland both prosecutions and convictions fell by over a quarter during this period. England and Wales saw the smallest falls, with 16 per cent fewer prosecutions and 13 per cent fewer convictions in 2017-2018 than in 2008-2009.

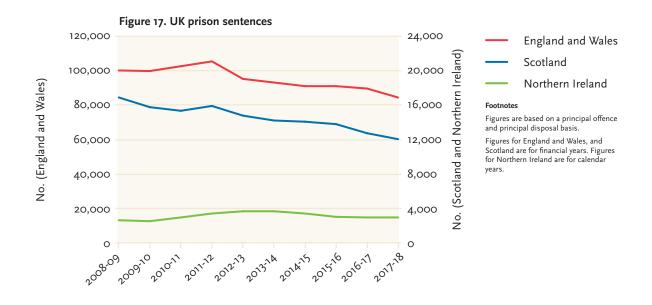


Figures 16-18 show trends in the three main court-imposed sanctions: fines, and prison and community sentences. Fines are by far the most common court-imposed sanction, with nearly a million issued across the UK in 2017-2018. Use of court-ordered fines reduced significantly in Scotland and Northern Ireland over the decade, with falls of a half and one quarter respectively. Up until 2013-2014 the number of court-ordered fines issued in England and Wales fell, but levels have since recovered, meaning there has only been a marginal decrease in fines over the decade.

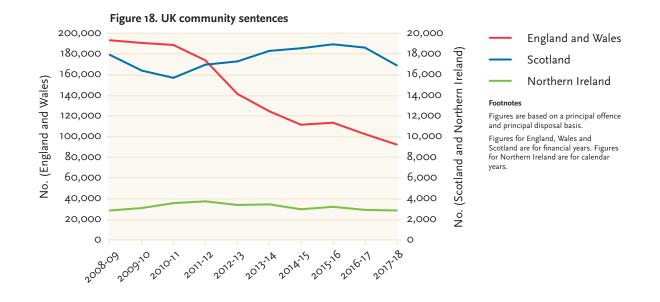
CENTRE FOR CRIME AND JUSTICE STUDIES



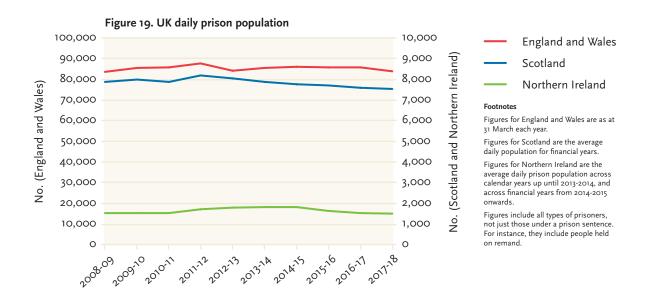
Numbers of prison sentences handed down by the courts in England and Wales, and Scotland decreased in the decade up to 2017-2018. Between 2008-2009 and 2017-2018 there was a 16 per cent fall in sentences of immediate custody in England and Wales. In Scotland prison sentences fell by just shy of a third over the same period. Northern Ireland bucked this trend, with an increase in prison sentences up to 2013-2014, then a steady decline, producing a net increase of 13 per cent.



Trends in community sentences (Figure 18) diverged across the three jurisdictions in the ten years to 2017-2018. England and Wales saw a dramatic decline of over 50 per cent in the number of these sentences handed down in the courts over the decade, falling very sharply after 2010-2011. Courts in Northern Ireland issued increasing numbers of these sentences up until 2011-2012, with numbers imposed rising by a third during this time. Community sentences then fell by a quarter up to 2017-2018. After declining in use to 2010-2011, the number of community sentences handed down in Scottish courts rose by a fifth to 2015-2016, before beginning to drop again.



Daily prison populations in all three criminal justice jurisdictions (Figure 19) were roughly the same in 2017-2018 as they had been in 2008-2009, but there were fluctuations during the decade. Northern Ireland saw the biggest changes, with a rise of nearly a quarter between 2008-2009 and 2013-2014. The prison population then fell by a fifth in the years to 2017-2018. In England and Wales the prison population saw a marginal increase of about six per cent between 2008-2009 and 2011-2012, followed by a four per cent drop in a single year. Prison numbers then rose marginally in the years to 2016-2017 before falling by about three per cent to 2017-2018. The Scottish prison population stayed constant in 2008-2009 and 2009-2010 before rising by four per cent in 2011-2012. Prison numbers have since declined by nine per cent.



Conclusion

As in previous years, the data outlined in this briefing shows a contraction in the footprint criminal justice occupies across the UK. In the main, the size of criminal justice institutions, in terms of spending and staffing levels, and the volume of cases processed and disposals handed out by those institutions, is falling.

Spending on criminal justice fell across all jurisdictions, with cuts greatest in Northern Ireland. Staffing levels fell in most of the criminal justice institutions in England and Wales, and Northern Ireland, but in Scotland there were modest increases in police, probation and prison staff numbers. The police dominate overall criminal justice spending and staffing in each jurisdiction.

There has been a general downwards trend in cases processed by criminal justice institutions across all the jurisdictions, although recent years have seen a steep rise in crimes recorded by the police in England and Wales.

Trends in sentencing are a little more mixed. The use of court-ordered fines has declined in Northern Ireland and Scotland, but has risen in England and Wales albeit after consistent falls in the first half of the decade reviewed here. The number of prison and community sentences handed out to convicted law-breakers has fallen in England and Wales and Scotland but risen in Northern Ireland. The number of people in prison in England and Wales, Scotland or Northern Ireland on any given day in 2017-2018 was roughly the same as in 2008-2009. Matt Ford is Research Associate at the Centre for Crime and Justice Studies.

Download all the UK Justice Policy Review publications:

www.crimeandjustice.org.uk/uk-justice-policyreview

Publications in the series

UK Justice Policy Review 1 May 2010 - May 2011

UK Justice Policy Review 2 May 2011 – May 2012

UK Justice Policy Review 3 May 2012 - May 2013



UK Justice Policy Review 4 May 2013 – May 2014

6 May 2013 to 5 May 2014
by Richard Garside and Matt Ford
CENTRE FOR CRIME AND JUSTICE STUDIES

UK Justice Policy Review 7

UK Justice Policy Review

June 2016 - June 2017

UK Justice Policy Review 5 May 2014 – May 2015



The coalition years

inal justice in the United Kingdom: 20

2010 - 2015

THE HADLEY TRUST

UK Justice Policy Review 6 May 2015 - June 2016



UK Justice Policy Review 8 June 2017 - July 2018



CENTRE FOR CRIME

UK Justice Policy Review Focus Issue 1 2017

		CENTRE FOR CRIME AND JUSTICE STUDIES THE HADLEY TRUST
		017 Manifestos
Genes for Strine and Jories Posities Charging Lance Langing Lance Lingto United Jories of all	Introduction This LIK Justice Policy Review Facus assesses the	Numerous policies to tackle violence against women and girls, and to support victims of crime, are also proposed by all three manifestor.
galance for time and galance for time and galance body. We will filter gala-polary pay will joint hirty frame along the samual will possible annual will be descriptions.	2017 General Election manifests proposals on crime and justice by the three main UK-wide parties: the Conservatives, Labour and the Liberal Democrate. Responsibility for crime and justice is a devalved matter in the case of Socialinal and Northern Initiand. The manifests commitments assessed here therefore relates only to the combined justicicion of England and Wales.	On-other matters, there are notable differences. Liabouris committed to a neview of the privatical probations environ. Neither the Conservatives nor the Liberal Democrast – who pushed through probation privatization while in califoro generationer – make a digite inference to probation. The Liberal Democrast are alone in procession at liberal Democrast are alone
The same approach of the addres and the transmitty addres and the transmitty in the same of the addres and the transmitty the same of the same transmitter that the transmitter that the transmitter that the addressing the same of the same of the same of the addressing the same of the same of the same of the s	What is in the manifestor? The three manifestory propose news than too includual ories and guter-neutral policies barneem how, counting institutions (molding), dispation, primora, and probation), processes (such as sentencing your) justice, valences against moments heath, doings and alamha). In some mans them is a brand mensues. At these manifestor, for instance, varies of some risks with an origon iron bases of moments.	casadar and a single construct for the spacescene of light of the presental use. The Communities papers space control community paraheters for the sources. The Liken Democrat, a 'Worset', lpatch Based Is not the special ends of userus and Based parameters the communities of civitalization plants matching and circumstances and theory first matching and circumstances and theory to plant constraints.
kgonni Antyni, sydd Antyny (mael Agonal y gonal a fylad No gole	popose is "unitative protein rate parce of habilitistics, mercely, make persons places of holes and habilitistics, received, and "whete on personal multi-factor ("Conservative), and "whete on personal multi-factor places for all placesses" (habits). Cleans the years of fallow, by different generations, to multi-places the moles. The protein are listed for the places. The language mercel and places are the fallow places and the second secon	Assessing the manifestos Some helpful comparisons of the fall array of constraining and complementary maintest propositi are already auxiliative. This Faces mport takes a different approach, it used there obtain to assess come of the main manifesto pledger. The three classica arr:
	Assessing the aver Cananal Electron Manifesters	CINEW FOR CRIME JRID WETHOUT TUDIES

UK Justice Policy Review Focus Issue 4 2019

FO	CUS	AND JUSTICE STUDIE
-	.05	THE HADLEY TRUS
Ben Bradford Sent Bradford Sent In Sent	op and search redu and katter Tratelle Summa before mark field that is not the definition of the search of the search of the search part of the search of the search of the search part of the search of the search of the search of the search of the search of the search of the search mark (search of the search o	which of the continuent publicatics, usual and calcular distance of rung and starshift, training and the distance of rung and starshift, the starshift of the starshift of the starshift of the distance of the starshift of the starshift of the starshift of the starshift of the starshift of the distance of the starshift of
Ham, Kinggi pamuha pang Mangang pamuha pang Kangang pang pang pang pang pang Kangang pang	and also equivalent theorem package in the initial initial and an advances and the initial initial and an advances and the initial initial and an advances and the initial initial and theorem is assessed and and the second	White is a valence of deparation of the post- ent of the posterior of the posterior of the post- ent of the parage of the the term of the post- ent of the parage of the the term of the post- ent of the parage of the the term of the post- ent of the parage of the term of the posterior of the term of the parage of the term of the posterior term of the parage of the term of the posterior of the parage of the term of the posterior of the posterior of the parage of the term of the posterior of the posterior of the parage of the term of the posterior of the posterior of the posterior of the posterior of the posterior of the posterior of the posterior of the posterior of the posterior of the posterior of the posterior of the posterior of the posterior of the posterior of the posterior of the poster

UK Justice Policy Review Focus Issue 2 2017

Issue 2		THE HADLEY TRUST
	ng and popu	l justice spending lations
Same for Store and Starting Store Starting Starting Store and Starting Store and Starting Store Store and Store St	Introduction This UE justo Mahy Switer Focus tooks treads in by data about the coincil justs systems is much justical and the system site of the system of the system of the provide minkly, accessible data on treads and has a coincil justice system of the papalations subjects to crimical justice sand that the useful in pages ratios rules as search as a dramatic provider making, accessible searchers and argoen effect with an inter- ortical justice system in the UK.	e ungreen op one points. Where points have present data covering the period from 2000 cools to aprix 2010 to get a in the menningful understanding of current trends. The in zeros francial year 2000 cools in the most recent year data the for which comparable beats for each jurisdiction is colors. The contract of the second point of the most status of the comparable beats for each jurisdiction is colors. Data tables and a full int of references
hau alte kann tie in teur hau alte kann tie in teur halfe han. Kalie han Kalie han die kann tie kann aus die kann tie kann aus auf das die kann auf das auf das die kann tie kann kann hande autorite kann hande autorite kann hande autorite kann kann hande autorite kann hande autorite kann hande autorite kann kann hande autorite kann hande kann hande autorite kann hande autorite kann hande autori	How to understand the data The data we provide in this binding gives a mean of the owned its of the crimosity system, in terms of fluiding works during the proper percessed by original justice inter the conjust researched dataset, but which crimosil participation and chains, but which crimosil participation and chains. The participation are not an enter of places of systems and an enter of places of any and space of an enter of places of an enter of the open open in the enter of places on other hand, the number of place places. The	stdar in the may years to 200 doils. Ngiver (1) and 3 there may also the position services, and does. The counts and persons in Digital and Wales, does. The services of the services of the services start was and a sort of the service services and the services of the

UK Justice Policy Review Focus Issue 3 2018

		CENTRE FOR CRIMI AND JUSTICE STUDIES THE HADLEY TRUST
revisitir By Roger Gri	people, violence and ag the evidence and p mshaw and Matt Ford	
instantion instan		regregation of the section of the

You can download all the previous reports from our website: www.crimeandjustice.org.uk/uk-justice-policy-review The Centre for Crime and Justice Studies is an independent educational charity that advances public understanding of crime, criminal justice and social harm. Through partnership and coalition-building, advocacy and research, we work to inspire social justice solutions to the problems society faces, so that many responses that criminalise and punish are no longer required.